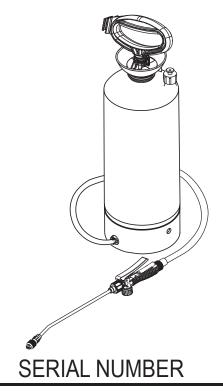


OPERATOR'S MANUAL

MS-2310H 2 Gallon Handheld Manual Sprayer



500MS0000001 - 500MS9999999

WARNING

Cancer and Reproductive Harm www.P65Warnings.ca.gov



Read and understand all provided literature before use. Failure to do so could result in seriouly injury.

INDEX

1.	Introduction3
2.	Safety information 4, 5
	2.1 Personal protective equipment
	2.2 Safety Instructions
3.	General Information7
	3.1 Main components
	3.2 Technical data
	3.3 Chemical compatibility
	3.4 Assembly
	3.4.1 Parts you will receive
	3.4.2 How to assemble your sprayer

	Operation	
5.	Maintenance	9
	5.1 Maintenance guide	
6.	Troubleshooting guide	. 10
7.	Product Registration	11,12
8.	Warranty	13

1. INTRODUCTION

Specifications, descriptions and illustrative material in this literature are as accurate as known at the time of publication, but are subjet to change without notice. Ilustrations may include optional equipment and accesories, and may not include all standard equipment.



Read and understand all provided literature. Literature contains specifications and information for safety, operation, maintenance, storange, and assembly specific to this product. Scan QR codes for more information.



MS-2310H

For aditional literature, including safety manuals where applicable, or questions regarding tems used in this manual, visit:

https://www.echo-usa.com/manuals OR





https://www.shindaiwa-usa.com/manuals




This manual contains important safety warnings, please read it carefully to avoid any possible accident. Keep all warning stickers and if necessary replace them.

Servicing Information

Parts / Serial Number

Genuine ECHO Parts and
Assemblies for you ECHO products are
available only from an
Authorized ECHO Dealer. When you do
need to buy parts always have
the Model Number
and Serial Number of the unit with you.
For future reference write them
in the space provided below



Model No	Serial No	



SAFETY INFORMATION MS-2310H

2. SAFETY INFORMATION

Manual Safety Symbols and Important Information

Throughout this manual and the product itself, you will find safety alerts and helpful, informational messages preceded by symbols or key words.

The following and explanation of those symbols and key words and what they mean to you.

WARNING

The safety alert symbol accompanied by the word "WARNING" calls attention to an act or condition wich CAN lead to serious personal injury or death if not avoided.




CIRCLE AND SLASH SYMBOL

This symbol means the specific action shown is prohibited. Ignoring these prohibitions can result in serious or fatal injury.

Symbol	Description	Symbol	Description
lub)	Wear Hand Protection		No Flamable Liquids
	Wear Safety Mask	Sur	Corrosive
	Wear Safety Glasses		Corrosive
W.	Wear Safety Coveralls	30°C / 86°F	Temperature Limit
	Wash your hands before to operate Sprayer		Toxic substances
0	Clean Sprayer		

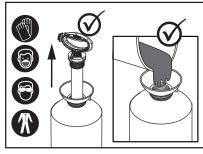
2.1 PROTECTION EQUIPMENT

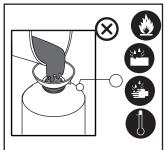
- -Industrial gloves
- -Safety glasses
- -Closed toe footwear
- -Coverall
- -Safety mask



- Read this manual carefully before operating the equipment.
- Incorrect handling by unqualified persons may cause serious accidents.
- Do not make modifications or adaptations because they can compromise your equipment and put your safety and that of a third party at risk. They also invalidate the warranty.
- Do not allow the presence of children, the elderly, people with disabilities or animals when using the equipment.
- Keep your equipment in good condition and in a safe place. Always wash and store your equipment without pressure.
- Read and follow the instructions of the chemical product you are going to apply.
- Wear the personal protective equipment mentioned above when using, filling or washing your sprayer.
- · Keep connections tight to prevent leaks.
- Never fill your sprayer with hot liquids, maximum: 30 ° C = 86 ° F.

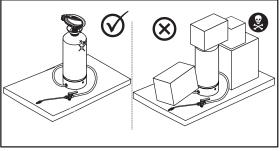














SAFETY INFORMATION MS-2310H

SAFETY INSTRUCTIONS

WARNING **A DANGER**

Carrefully read and understand the Operator's Manual supplied with this unit priror to filling, using and/or cleaning this sprayer. DO NOT use flammable liquids in the sprayer. They can ignite and explode. Always wear splash goggles and all required protective gear and clothing when filling, using, cleaning, or performing maintenance on the sprayer failure to follow all instructions can result in fire, explosion, and serious injury.

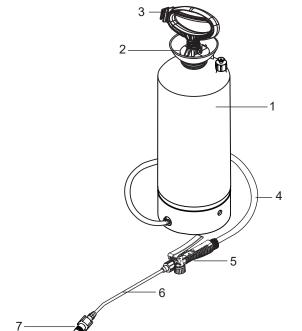
- Always inspect your sprayer throughly before and after each use. Check to be sure hose is securely attached and in good condition before pressurizing the tank.
- Do not spray on or near electrical installations.
- Keep the work area clear of people and animals.
- Do not use sprayer when wind conditions cause spray to contact operator, plants, or other surfaces that may be harmed by spray solutions.
- Wear a mask or respirator when filling, using, and cleaning sprayer, if recommended by the spray material manufacturer.
- Oil the pump tube tank seal o-ring prior to first usage so the o-ring will seal properly.
- A sprayer is a tool for spraying chemicals, and because of this, special safety precautions must be observed to reduce the risk or personal injury. Do not use it for other purposes since misuse may result in personal injury or damage, including the sprayer itself.
- Your judgment and physical abilities may not be good if you are tired or sick, are taking medication, and have taken alcohol or drugs. Operate the sprayer only if you are physically and mentally well.
- Working with any sprayer can be strenuous, if you get tired, take a break. Tiredness may result in loss of concentration and control.
- To reduce the risk of spillage, keep container upright, Remember that a sprayer filled with liquid has a significant amount of weight. Use caution when bending, leaning, or walking.
- Maintain footing and balance at all times. Do not stand on slippery, uneven or unstable surfaces. Do not work in odd positions or on ladders.
- Do not operate your sprayer indoors or in inadequately ventilated areas. Operate the sprayer under good visibility and daylight conditions only. Avoid spraying towards people, pets, open windows, or vehicles.
- Tighten all conections before using the sprayer. Conections may have loosened during shipping and handling.
- Always release pressure in the tank prior to first usage so the o-ring will seal properly.
- Before opening a container of pesticide or other spray material, carefully read, understand, and follow all instructions on the label.
- Never use caustic or corrosive chemicals wich could damage the unit.
- Do not use hot liquids in sprayer. Maximum temperature 30°C, 86°F.
- Do not drop a tank that has been pressurized. If tank is dropped, inspect immediately. Consult chemical manufacturer's instructions for other important safety information.

- Never attempt to pressurize the unit by any other method than with the pump module provided. Never over-pressurize the unit.
- · Do not eat, drink, or smoke while spraying.
- Wash face and hands with soap and water after spraying.
- Clean and rinse tank and spray gun/wand assembly after each use to prevent crystallinzing, and clogging or chemical damage to the unit.
- Do not store sprayer under pressure, or with spray solution in tank.
- Do not transfer spray material to other containers, especially food and/or drink containers.
- Keep spray material locked up and out of reach of children and animals.
- Use only original manufacturer's replacement parts.

3. GENERAL INFORMATION

3.1 MAIN COMPONENTS

- 1. Tank
- 2. Filling port
- 3. Pump handle
- 4. Hose
- 5. Valve body assy
- **6.** Spray lance
- 7. Nozzle body



3.2 TECHNICAL DATA

	SPECIFICATIONS
Model	MS-2310H
Tank capacity	7.6 L /2.0 US gal
Filling port	14.2cm / 5.6"
Pumping system	Plastic Piston
Piston Sleeve	1.5"/38 mm
Hose	Fiber vinyl reinforced 1/4" ID
Shut-Off valve	Professional with filter
Spray wand	20"/52 cm fiber glass
Nozzle	Plastic adjustable
Discharge at 3 bar/min	0.21 US gal / 800 ml
Work pressure	1 - 2.5 bar / 14.5 – 36.2 psi
Net Weight	2.37 kg / 5.22 Lbs
Weight with box	2.75 kg / 6.06 Lbs
Dimentions	22X14.7 X 8.6" / 62.5 X 20 X 20 cms



3.3 CHEMICAL COMPATIBILITY

CHEMICAL/SOLVENT	MS-2310H
Acetone	No
Asphalt	No
Benzene	No
Bleach Solution up to 15%	Yes
Boric Acid	Yes
Denatured Alcohol	No
Diesel Fuel	No
Enamel Paint	No
Ethyl Alcohol	No
Hydrochloric Acid	Yes
Isopropyl Alcohol	No
Kerosene	No

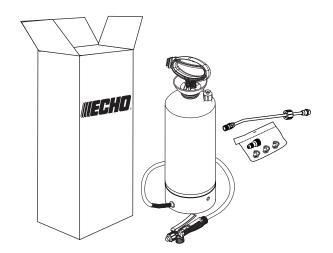
CHEMICAL/SOLVENT	MS-2310H
Lacquer Solvents	No
Latex Paint	No
Methyl ethyl ketone	No
Naptha	No
Ridomill	Yes
Round Up	Yes
Sulfuric Acid	No
Toluene	No
Wettable Powders	No
Xylene	No
Note: max 5%	allowed

3.4 ASSEMBLY

3.4.1 Parts you will receive

- 1 Pump handle
- 1 Pump lever
- 1 Spray wand
- 1 Tank lid

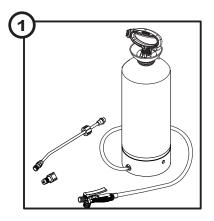


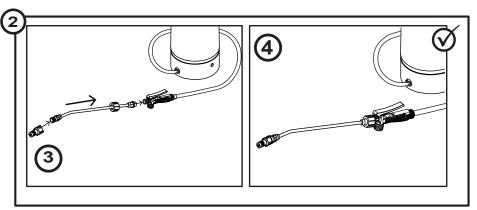


3.3.2 How to assemble the sprayer:

Compression sprayers:

- 1. Remove all the parts from the box and tank.
- 2. After removing the nozzle from the bag attach it in the spray lance.
- 3. Place the applicator upright on a table, assemble the spray tube with the gun and tighten firmly.
- 4. Your sprayer is ready to use.





999222025741

4. OPERATION

- Mix the solution in a separate container following the instructions of the product manufacturer.
- Unscrew the pumping tube and remove it from the tank.
- Pour the pre-mixed solution up to the indicated level marked in the tank.
- Replace the pump tube and screw it tightly, then pressurize the unit.
- Hold the sprayer by the handle and start applying.
- Turn the nozzle to change the spray pattern.



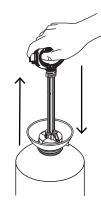
To ensure good performance use original **"ECHO"** spare parts











III NOTE:

The pump tube must be tight firmly otherwise the applicator will leak and will not hold pressure.

5. MAINTENANCE

Since the sprayer needs little maintenance, if you follow the steps mentioned in this manual its lifespan will be very long. Do not store the sprayer pressurized after spraying job is completed, release the pressure through the nozzle by depressing the trigger, into a suitable container to re-use later or to dispose of properly.

- Pour approximately 1/2 gallon of fresh water in the tank, pressurize and flush, the pumping system by pressing trigger at least 2
 minutes, then drain all remaining water.
- Carrying straps are made of non-absorbent materials, nevertheless in case of solution spillage, wash them with fresh water to eliminate all risk of skin irritation.
- A unit that has been used with herbicides should never be used to spray insecticides, unless the sprayer has been properly cleaned and all other chemicals neutralized. Failure to do this could cause you to kill plants that have been sprayed.
- Always follow manufacturer's instructions of the chemicals in use to avoid accidents and take maximum advantage of the product.
 Store your sprayer clean, empty and dry in a place protected from sunlight.

NOTE: To keep your sprayer in good condition it is necessary to oil the following parts:

Nozzle O-rings, gun o-rings, piston ring, gasket, breather valve and cap gasket.

5.1 MAINTENANCE GUIDE

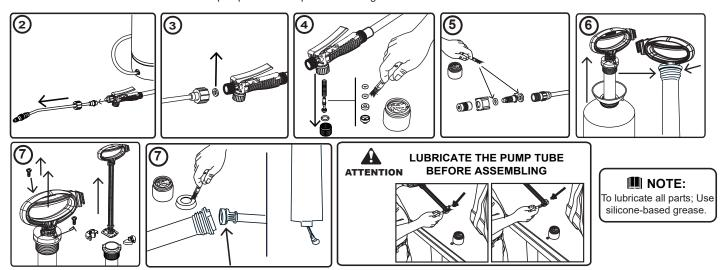
NOTE: To keep your sprayer in optimal condition, keep the following parts always greased: shut-off O rings, Piston sleeve, Pump tube O rings, Plunger O rings, Nozzle O ring.

Wash the sprayer inside and outside with fresh water, to be able to handle it without contamination risk. It is recommended to replace all wear parts when performing a repair job:

- Piston sleeve, - Shut-off O rings, - Pump tube O rings, - Plunger O rings, - Nozzle O ring, - Nozzle gasket,

Instructions for compression sprayers:

- 1. Change the wear parts in the pump tube, shut-off, spray lance and nozzle if your sprayer is leaking or as preventive maintenance.
- 2. Unscrew the nut between spray lance and shut-off.
- 3. Change gasket located between nut and shut-off.
- 4. The shut-off is comprised by several pieces, remove the lower plug and replace gasket, remove plunger and replace the two o-rings and gasket. Lubricate before assembly.
- **5.** Unscrew the nozzle and replace O-ring and gasket, lubricate.
- 6. Remove the pump tube from the tank and replace O ring located in the upper part, lubricate before assembling.
- 7. Remove screws of the pump tube, remove handle, in the lower part replace and lubricate the the piston sleeve. Remove the antenna from the lower end of the pump tube and replace the O ring.



6. TROUBLESHOOTING GUIDE

PROBLEM	CAUSE	SOLUTION
The piston does not slide easily and there is noise between the pump tube and the piston.	There is no lubrication between the pump tube and the piston sleeve.	Check the piston sleeve. If it is worn-down replace it and grease it.
The pump system leaks.	The antenna does not seal correctly in the seat of the pump tube.	Replace the seal. Lubricate before reaassembling.
Shut-off leaks after releasing the handle.	The O rings of the shut-off plunger are worn-down or swollen.	Replace and grease the new O rings and plunger.
The sprayer is pressurized but there is no flow when pressing the shut-off handle.	The hose is clogged.	Loosen the hose clamp and check if the hose or the tank outlet are clogged and if so, proceed to unclog them with pressurized air or water.
Although the sprayer is being pumped vigorously it does not build pressure.	The pump tube is not tight enough.	Tighten the tube and grease the O ring.

PRODUCT REGISTRATION

Thank you for choosing ECHO Sprayer Equipment

Please go to http://www.echo-usa.com/Warranty/Register-Your-ECHO to register your new product on-line. It's FAST and EASY! NOTE: your information will never be sold or misused by ECHO, Incorporated.

Registering your purchase enables us to contact you in the unlikely event of a service update or product recall, and verifies your ownership for warranty consideration.

If you do not have access to the internet, you can complete the form below and mail to:

ECHO Incorporated, Product Registration, PO Box 1139, Lake Zurich, IL 60047.

PRODUCT REGISTRATION CARD:TARJETA DE REGISTRO :CARTE D'ENREGISTREMENT DU PRODUIT

ONLINE OPTION: Register online and save a stamp! You will be alerfed of product updates and/or be sent new ECHO	OPC ahorre
product information and special offers. Simply go to: www.echo-usa.com	ducto

JÓN POR INTERNET: ¡Registrese en la pagina web y s una estampilla! Le alertaran sobre actualizaciones del cto y/o se le enviara información sobre los nuevos prose ECHO y las ofertas especiales. Simplemente visite: www.echo-usa.com

OPTION EN LIGNE: Enregistrer en ligne et épargner un timbre! Vous serez informé sur les nouveaux produits ECHO et les mises à jour de produit ainsi que les offres spéciales. Simplement visitez le: www.echo-usa.com

Please Print : Por Favor Enscriba Con Letra De Molde : En Lettre Carré S.V.P.	Letra De Molde : El	n Lettre Carré S.V.P.	Confidential: Information provided will not be shared or sold	p
Purchaser's Name : Nombre del Comprador : Nom de l'acheteur	rador : Nom de l'ach.	neteur	Primary use of tool: ☐Professional ☐ Homeowner ☐ Rental Equip. Uso primario de la herramienta:☐Profesional ☐ Dueño de casa ☐ Alquiler Usage principal: ☐ Professionnel ☐ Residential ☐ Location Do vou wish to receive periodic ECHO product information and special offers	<u> </u>
Address : Dirección : Adresse			by you was to receive periodic Lorro product information and special one by 4-mail? ¿Desea usted recibir información periódica y ofertas especiales por correo electronico sobote el producto ECHO? Tyes \(\Brace{\text{Information sur les produits}\) Souhaltez-vous recevoir périodiculement de l'information sur les produits	2
City : Ciudad : Ville	State : Estado : Province	Zip Code : Código Postal : Code Postal	ECHO et les offres spéciales par courrier électronique ? ☐ Oui ☐ Non Did you visit the ECHO website before purchasing your product? ☐ Yes ☐ No	
E-Mail Address : Dirección De Correo Electrónico : Courrier	Electrónico : Courr	ier Électronique	Visitó usted la pagina web ECHO antes de comprar su producto? ☐ Sí ☐ No Avez-vous visité le site d'ECHO avant de procurer votre produit? ☐ Oui ☐ Non	
Phone Number : Número De Teléfono : Téléphone		Date of Purchase : Fecha de la Compra : Date de l'achat	What factor(s) most influenced your purchase? Performance	
Where Purchased : Nombre del Almacén donde fue Comprado : Lieu d'achat	in donde fue Compr.	ado : Lieu d'achat	nfluenció más en su comprenció	
Model Number : Numero del Modelo: Ni	lo. de modéle Seris	Model Number : Numero del Modelo: No. de modéle Serial Number : Numero de Serie : No. de série	icteurs) vous a influencé le pl	
Registering your purchase enables us to contact you in the unlikely event of ownership in the event of loss El registrar su compra nos permite estar en como el aviso de itempo de servicio o la revocación del producto y verificació. L'enregistrement de votre achat nous permettra de vous contacter dans le ca dentrelien ou de rappel du produit et verifier que vous étes le propriétaire an de entre la produité it verifier que vous étes le propriétaire an	you in the unlikely event innora nos permite estar ion del producto y verific le vous contacter dans le vous étes le propriétaire	Registering your purchase enables us to contact you in the unlikely event of a service update or product recall and verifies your ownership in the event of loss. : El registrar su compra nos permite estar en contacto con usted en caso de cualquier evento como el aviso de tempo de servicio o la revocación del producto y verificación de propiedad en caso de robo o pérdida. : L'enregistrement de votre achat nous permettra de vous contacter dans le cas improbable de modifications des instructions de antiellen ou de rappel du produit el vérifier que vous étes le propriétaire en cas de vol ou de petre.	mille Marque 🗀 Marque N00 Oakwood Rd., Lake Zurich, IL 60047	02-20

42



ECHO INCORPORATED LIMITED WARRANTY STATEMENT FOR ECHO AND SHINDAIWA PRODUCTS SOLD IN USA AND CANADA BEGINNING 01/01/2010

ECHO INCORPORATED'S RESPONSIBILITY

ECHO Incorporated's Limited Warranty, provides to the <u>original</u> purchaser that this ECHO or Shindaiwa product is free from <u>defects in material and workmanship</u>. Under normal use and maintenance from date of purchase, ECHO Incorporated agrees to repair or replace at ECHO Incorporated's discretion, any defective product free of charge at any authorized ECHO or Shindaiwa servicing dealer (as applicable) within listed below application time periods, limitations and exclusions. **THIS LIMITED WARRANTY IS ONLY APPLICABLE TO ECHO AND SHINDAIWA PRODUCTS SOLD BY AUTHORIZED DEALERS. IT IS EXTENDED TO THE ORIGINAL PURCHASER ONLY, AND IS NOT TRANSFERABLE TO SUBSEQUENT OWNERS EXCEPT FOR EMISSION RELATED PARTS. Repair parts and accessories replaced under this warranty are warranted only for the balance of the original unit or accessory warranty period. Any damage caused by improper installation or improper maintenance is not covered by this warranty. All parts or products replaced under warranty become the property of ECHO Incorporated. This warranty is separate from and does not exclude or change the Emission Control Warranty Statement that is supplied separately with your new product. Please consult the Emission Control Warranty Statement for details regarding emission related parts. For a list of Authorized ECHO Dealers refer to www.echo-usa.com or call 1-800-432-ECHO**. For a list of Authorized Shindaiwa Dealers refer to www.shindaiwa-usa.com or call **1-877-986-7783**.

OWNER'S RESPONSIBILITY

To ensure trouble free warranty coverage it is important that you register your ECHO or Shindaiwa equipment on-line at www.echo-usa.com or www.echo-usa.com or www.echo-usa.com or www.echo-usa.com or by filling out the warranty registration card supplied with your unit. Registering your product confirms your warranty coverage and provides a direct link if we find it necessary to contact you.

The owner shall demonstrate <u>reasonable care and use</u>, and follow preventative maintenance, storage, fuel and oil usage as prescribed in the operator's manual. Should a product difficulty occur, you must, at your expense, deliver or ship your ECHO or Shindaiwa unit to an authorized servicing dealer for warranty repairs (within the applicable warranty period), and arrange for pick-up or return of your unit after the repairs have been made. For your nearest authorized ECHO servicing dealer, visit www.echo-usa.com or_call 1-800-432-ECHO (3246). For your nearest authorized Shindaiwa servicing dealer, visit www.shindaiwa-usa.com or_call 1-877-986-7783. Should you require assistance or have questions concerning this Warranty Statement, you can contact our Consumer Product Support Department at 1-800-432-ECHO (3246). Contact us through the web at www.shindaiwa-usa.com, or Email us at support@echo-usa.com.

PRODUCT WARRANTY PERIOD

HOMEOWNER APPLICATION

• 5 YEAR WARRANTY - All units for homeowner, or non-income producing use will be covered by this limited warranty for five (5) years from date of purchase.

EXCEPTIONS:

- All Cut-off saws and Cut-off Saw Carts for homeowner use will be covered by this limited warranty for one (1) year from the date of purchase.
- For two-stroke engine powered products, the electronic ignition module, flexible drive cables, trimmer solid drive shafts, and TC tines are warranted for the life* of the product on parts only.
- Cutting attachments such as, but not limited to, bars, chains, sprockets, blades, tines, belts, PowerBroomtm and nylon trimmer heads
 for homeowner or non-income producing use will be covered for failures due to defects in material or workmanship for a period of 60
 days from original product purchase date. Any misuse from contact with concrete, rocks, or other structures is not covered by this
 warranty.
- Rapid Loader String Head carries a lifetime warranty on the line locking system, parts only; no labor. Refer to your operator's manual for string head installation and maintenance instructions.
- All SB-Series, Multipurpose Tool attachments, and PRO ATTACHMENT SERIES Split Shaft attachments carry the same warranty duration as the units they are designed to fit.
- All hand tools are covered by a limited lifetime warranty. Warranty is handled through ECHO's Consumer Support Department. For
 specific information, visit www.echo-usa.com. The wooden handle is a natural product that cannot be warrantied. A handle that breaks
 due to misuse, mis-strike, abuse, or neglect is not covered by warranty. If you feel the handle broke prematurely due to a defect,
 please contact ECHO consumer support.
- All handheld sprayers of 50 ounces or less are covered by a 90-day warranty for homeowner applications.
- All generators, spreaders, power washers, and battery powered products are covered by separate limited warranties. Visit www. echo-usa.com for specific information.

COMMERCIAL APPLICATION

- 1 YEAR WARRANTY All Chain Saws and Cut-Off Saws and Cut-off Saw Carts for commercial, institutional, agricultural, industrial, or income
 producing use will be covered by this limited warranty for one (1) year from the date of purchase.
- 2 YEAR WARRANTY All other units for commercial, institutional, agricultural, industrial, or income producing use will be covered by this limited warranty for two (2) years from the date of purchase.

EXCEPTIONS:

13

- For two-stroke engine powered products, the electronic ignition module, flexible drive cables, trimmer solid drive shafts and TC tines, are warranted for the life* of the product on parts only.
- Cutting attachments such as, but not limited to, bars, chains, sprockets, blades, tines, belts, PowerBroomtm and nylon trimmer heads
 for commercial, institutional, agricultural, industrial, rental, or income producing will be covered for failures due to defects in material
 or workmanship for a period of 30 days from original product purchase date. Any misuse from contact with concrete, rocks, or other
 structures is not covered by this warranty.

- Rapid Loader String Head carries a lifetime warranty on the line locking system, parts only; no labor. Refer to your operator's manual
 for string head installation and maintenance instructions.
- All SB-Series, Multipurpose Tool attachments, and PRO ATTACHMENT SERIES Split Shaft attachments carry the same warranty duration as the units they are designed to fit.
- All hand tools are covered by a limited lifetime warranty. Warranty is handled through ECHO's Consumer Support Department. For specific information, visit www.echo-usa.com. The wooden handle is a natural product that cannot be warrantied. A handle that breaks due to misuse, mis-strike, abuse, or neglect is not covered by warranty. If you feel the handle broke prematurely due to a defect, please contact ECHO consumer support.
- · All handheld sprayers of 50 ounces or less are not covered by warranty for commercial applications.
- All generators, spreaders, power washers, and battery powered products are covered by separate limited warranties. Visit www.echo-usa.com for specific information.

RENTAL APPLICATION

• 90 DAYS WARRANTY - Units for rental use will be covered against defects in material and workmanship for a period of 90 days from the date of purchase.

EXCEPTIONS:

- All hand tools are covered by a limited lifetime warranty. Warranty is handled through ECHO's Consumer Support Department. For specific information, visit www.echo-usa.com. The wooden handle is a natural product that cannot be warrantied. A handle that breaks due to misuse, mis-strike, abuse, or neglect is not covered by warranty. If you feel the handle broke prematurely due to a defect, please contact ECHO consumer support.
- All handheld sprayers, of 50 ounces or less are not covered by warranty for rental applications.
- All generators, spreaders, power washers, and battery powered products are covered by separate limited warranties. Visit www.echo-usa.com for specific information.
- * ECHO Incorporated's liability under the "Lifetime" coverage is limited to furnishing parts specified under the PRODUCT WARRANTY PERIOD section of this warranty statement for "Life" free of charge for a period of ten (10) years after the date of the complete unit's final production.

ECHO Incorporated does not offer an over the counter exchange program. Any product re-built or sold through an unauthorized dealer, or an unauthorized outlet store, is sold without ECHO Incorporated's limited warranty coverage. This Limited Warranty coverage is extended to the <u>original purchaser only, and is not transferable except for emission related parts</u>. Repair parts and accessories replaced under this warranty are warranted only for the balance of the original unit or accessory warranty period. Any damage caused by improper installation or improper maintenance is not covered by this warranty. All parts or products replaced under warranty become the property of ECHO Incorporated.

PURCHASED REPAIR PARTS, SHORT BLOCKS AND ACCESSORIES

- 90-day homeowne , or non-income producing warranty
- 30-day commercial, institutional, agricultural, industrial, income producing, or rental application warrant

ATTENTION TWO-STROKE ENGINE POWER PRODUCT OWNERS

Two-stroke engine power products are quality-engineered and manufactured to exact tolerances to provide superior performance. To help ensure the performance of the unit, it is <u>required</u> to use two-stroke oil which meets the ISO-L-EGD Standard per ISO/CD 13738 and JASO M345FD Standards. ECHO and Shindaiwa branded oils are premium two-stroke oils specifically formulated to meet ISO-L-EGD (ISO/CD 13738) and JASO M345FD Standards. The use of two-stroke oils designed for other applications, such as for outboard motors or lawnmowers can result in severe engine damage, and will void your two-stroke engine limited warranty.

THIS WARRANTY DOES NOT COVER DAMAGE CAUSED BY:

- Lack of lubrication or engine failure, due to the use of two-stroke oils that do not meet the ISO-L-EGD (ISO/CD 13738) and JASO M345FD Standards. Engine problems due to inadequate lubrication caused by failure to use an ISO-L-EGD compliant and JASO M345FD registered oil, will void the two-stroke engine limited warranty. ECHO and Shindaiwa branded oils meet the ISO-L-EGD and JASO M345FD Standard. Emission related parts are covered for 5 years homeowner use or 2 years commercial use regardless of two-stroke oil used, per the statement listed in the EPA or California Emission Defect Warranty Explanation.
- Damage caused by use of gasohol, containing methanol (wood alcohol), or gasoline containing less than 89 octane. Only use gasoline which contains 89 octane or higher. Gasohol which contains a maximum 10% ethanol (grain alcohol) or 15% MTBE (methyl/tertiary/butyl/ether) is also approved. The prescribed mixing ratio of gasoline to oil is listed on the oil label and covered in your operator's manual.
- Engine damage caused by use of ether or any starting fluids.
- Damage caused by tampering with engine speed governor or emission components, or running engines above specified and recommended engine speeds as listed in your operator's manual.
- · Operation of the unit with improperly maintained/removed cutting shield or removed/damaged air filter.
- Damage caused by dirt, pressure or steam cleaning the unit, salt water, corrosion, rust, varnish, abrasives, and moisture.
- Defects, malfunctions or failures resulting from abuse, misuse, neglect, modifications, alterations, normal wear, improper servicing, or use of unauthorized attachments.
- Incorrect storage procedures, stale fuel, including failure to provide or perform required maintenance services as prescribed in the operator's manual. Preventative maintenance as outlined in the operator's manual is the <u>customer's responsibility</u>.
- Failures due to improper set-up, pre-delivery service or repair service by anyone other than authorized servicing dealer during the warranty period.
- · Certain parts and other items are not warranted, including but not limited to: lubricants, starter cords, and engine tune-ups.
- Use of spark plugs other than those meeting performance and durability requirements of the OEM spark plug listed in the Operator's Manuals.

- Overheating or carbon scoring failures due to restricted, clogged exhaust port or combustion chamber, including damage to spark arrester screen.
- · Adjustments after the first (30) thirty days and beyond, such as carburetor adjustment and throttle cable adjustment.
- Damage to gears or gear cases caused by contaminated grease or oil, use of incorrect type or viscosity of lubricants, and/or failure to comply with recommended grease or oil change intervals.
- Damage caused by loading SHRED 'N' VAC® beyond recommended capacity.
- · Damage caused by pump or sprayer running dry, pumping or spraying caustic or flammable materials, or lack of or broken strainers.
- Additional damage to parts or components due to continued use after operational problem or failure occurs. Should operational problem
 or failure occur, the product should not be used, but delivered as is to an authorized servicing dealer.

It is a dealer's and/or customer's responsibility to complete and return the warranty registration card supplied with your product or by visiting www.shindaiwa-usa.com. Your receipt of purchase including date, model and serial number must be maintained and presented to an authorized servicing dealer for warranty service. Proof of purchase rests solely with the customer. Some states do not allow limitations on how long an implied warranty lasts, so the above limitations may not apply to you. Some states do not allow the exclusion or limitation of incidental or consequential damages, so you may also have other specific legal rights which vary from state to state. This limited warranty is given by ECHO Incorporated, 400 Oakwood Rd., Lake Zurich, IL 60047.

DISCLAIMER OF IMPLIED WARRANTIES

This limited warranty is in lieu of all other expressed or implied warranties, including any warranty of FITNESS FOR A PARTICULAR PURPOSE OR USE and any implied warranty of **MERCHANTABILITY** otherwise applicable to this product. ECHO Incorporated and its affiliated companies shall not be liable for any special incidental or consequential damage, including lost profits. There are no warranties extended other than as provided herein, except for the emission control warranty statement that is provided separately with the product when originally purchased. This limited warranty may be modified only by ECHO Incorporated.

500MS0000001 - 500MS9999999

